



# **Our Vision**

To continue our dedication of supplying high-quality furniture fittings and fixtures to the trade whilst maintaining our truly excellent customer service.

# **Our Values**

To be an industry leader through commitment to people, quality, innovation and service, while respecting the environment and environments in which we work.



## Welcome to

# SPL components limited


SPL Components Limited was established in 1994 and has continued its rapid expansion over the past 20 years to become a market leader in supplying components to the UK furniture manufacturers.













Look for FSC®

The mark of sponsible forestry FSC\* C007915



We strongly believe in comprehensive staff training and screening to ensure our workforce is efficient, friendly and knowledgable. Further development in sales, marketing and research enable us to offer a superlative standard of

customer service which
is second to none, even
sourcing and manufacturing
specialist products if a
particular customer requires
a bespoke item.
We have already proved
to manufacturers that we
offer tangible advantages



by continually introducing new innovative products to our portfolio that combine the latest cutting edge technology with stunning aesthetics. We pride ourselves on being a leader in our field.

# Contents

Section 1 Handles Contemporary Handles Traditional Handles Bedroom Handles Bathroom Handles	8-12 13-15 16 17-18	LED Shelves IP65 Flexible LED Strip Lighting 12Vdc LED Power Converters Remote Sensors and Dimmers Switches and Dimmers Pop Up Audio Unit Power Tech Module with USB Ports Evoline Port Cuisine	51 52-53 54 55 56 57 58 59
Section 2 Kitchen Storage Soft Close Wirework Wirework Accessories	20-21 22-24	Fire Rated COB Dimmable LED IP65 Down Anti Glare COB LED IP65 Downlight 5W and 9W LED Downlights LED Lamps Section 6	nlight 60 61 62-63 64
Section 3 Kitchen Accessories Waste Bins Miscellaneous Worktop Profiles Flooring Profiles	26-27 28 29-31 32-34	Drawer Box Soft Close Drawer Installation Guide Soft Close Drawers Drawer Box Accessories Soft Close Drawer Dimensions Drawer Box Accessories	66 67-68 69-70 71 72-74
Section 4 Kitchen Profiles Linear Gola Profiles Linear Gola Accessories Glass	36-37 38-39 40	Section 7 Hinges & Mounting Plates Click Hinges and Mounting Plates Section 8 Furniture Fittings	76-78
Section 5 Lighting COB LED Cabinet Lighting Diffused High Output LED Cabinet Lighting Designer High Output LED Cabinet Lighting LED Plinth Lighting High Output Cuisine LED Cabinet Lighting SMD High Output LED Cabinet Lighting SMD Diffused GX53 Cabinet Lighting SMD Diffused LED Link Lighting T5 Fluorescent Lighting	42 43 44 45 46 47 48 49 50	Packing Cover Caps Shelf Supports Door Buffers Door Catches Cams and Dowels Miscellaneous Brackets and Fixings Stays Screws Wall Hanging Brackets Carcase Legs, Feet and Supports	80-81 82-83 84-85 86 87 88-89 90-92 93-96 97 98-101 102 103-105

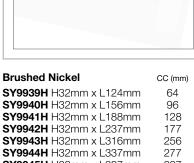
# Section 1 Handles




Contemporary Handles	8-12
Traditional Handles	13-15
Bedroom Handles	16
Bathroom Handles	17-18

# **Contemporary Handles**








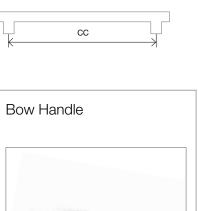


Designer Bar Handle




Polished Chrome	CC (mm)
<b>SY9969</b> H32mm x L188mm	128
<b>SY9970</b> H32mm x L237mm	177
<b>SY9971</b> H32mm x L337mm	277













Brushed Nickel	CC (mm)
<b>SY9958H</b> H30mm x L153mm	128
<b>SY9959H</b> H32mm x L188mm	160
<b>SY9960H</b> H32mm x L221mm	192
<b>SY9961H</b> H32mm x L297mm	256
<b>SY9962H</b> H36mm x L364mm	320





<b>SY9713</b> H43mm x L181mm	156
SY9714 H43mm x L281mm         SY9715 H43mm x L332mm         SY9716 H43mm x L382mm         SY9717 H43mm x L481mm         SY9718 H43mm x L667mm	256 306 356 456 632 758





Polished Chrome	CC (mm)
<b>SY9953H</b> H30mm x L153mm	128
<b>SY9954H</b> H32mm x L188mm	160
<b>SY9955H</b> H32mm x L221mm	192
<b>SY9956H</b> H32mm x L297mm	256
<b>SY9957H</b> H36mm x L364mm	320








Slimline Bar Handle



Polished Chrome	CC (mm)
<b>SY9964H</b> H27mm x L120mm	96
<b>SY1020</b> H27mm x L152mm	128
<b>SY9965H</b> H27mm x L190mm	160
<b>SY9966H</b> H27mm x L222mm	192
<b>SY9967H</b> H27mm x L290mm	256
<b>SY9968H</b> H27mm x L358mm	320

Brushed Nickel	CC (mm)
<b>SY1014</b> H27mm x L120mm	96
<b>SY1015</b> H27mm x L152mm	128
<b>SY1016</b> H27mm x L190mm	160
<b>SY1017</b> H27mm x L222mm	192
<b>SY1018</b> H27mm x L290mm	256
<b>SY1019</b> H27mm x L358mm	320

**Polished Chrome** CC (mm) **SY9909H** H31mm x L182mm 160














**Polished Chrome** CC (mm) **SY9963H** H24mm x L42mm

32



**Brushed Nickel SY9150** H23mm x L29mm






# **Contemporary Handles**









**Brushed Nickel SY9910BN** H30mm x L180mm





**Chrome with Black Insert SY9908HBLK** H30mm x L202mm 160/192





Polished Chrome	CC (mm)
<b>SY9932H</b> H30mm x L240mm	160
Brushed Nickel	
<b>SY9933H</b> H30mm x L240mm	160
Titanium	
<b>SY9934H</b> H30mm x L240mm	160





Polished Chrome	CC (mm)
<b>SY9963HA</b> H24mm x L75mm	64
Brushed Nickel	
<b>SY9963HB</b> H24mm x L75mm	64
Titanium	
<b>SY9963HC</b> H24mm x L75mm	64



Polished Chrome	CC (mm)
<b>SY9935HA</b> H18mm x L50mm	32
Brushed Nickel	
<b>SY9935HB</b> H18mm x L50mm	32
Titanium	
<b>SY9935HC</b> H18mm x L50mm	32
СС	



 Matt Nickel
 CC (mm)

 SY10107 H26mm x L206mm
 160/192





Satin Nickel SY9891 H28mm x L36mm



 Satin Nickel
 CC (mm)

 SY9893 H24mm x L103mm
 64







 Brushed Nickel
 CC (mm)


 SY10121 H30mm x L95mm
 64




**Brushed Nickel SY9085BN** H26mm x L32mm



**Brushed Nickel** CC (mm) **SY9781** H30mm x L156mm 128





# **Contemporary Handles**



 Brushed Nickel
 CC (mm)

 SY9915H H25mm x L172mm
 160

 SY9916H H33mm x L240mm
 224





 Polished Chrome
 CC (mm)

 SY10110 H23mm x L141mm
 128

 SY10109 H23mm x L172mm
 160

 SY10108 H23mm x L235mm
 224






Stainless Steel EffectCC (mm)SY9906H H32mm x L138mm128

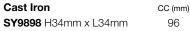


If you cannot find what you are looking for please contact our experienced sales team on 0113 271 3200 who can source your requirements.



# **Traditional Handles**







**Cast Iron SY9899** H29mm x L38mm




**Cast Iron SY10118** H28mm x L42mm






**Cast Iron** CC (mm) **SY10113** H34mm x L146mm





CC (mm) **SY10114** H25mm x H160mm 96 **SY10115** H25mm x L192mm 128





CC (mm) **SY10120** H32mm x L156mm 128


# **Traditional Handles**







Cast Iron SY10117 H30mm x L34mm




Antique Pewter CC (mm) SY10150 H28mm x L156mm 128



 Antique Pewter
 CC (mm)

 SY10151 H26mm x L163mm
 96





 Antique Pewter
 CC (mm)

 SY10152 L22mm x H140mm
 96

 SY10153 L35mm x H182mm
 128

CC







СС




 Antique Brass
 CC (mm)

 SY10104 H22mm x L126mm
 96

СС








 Antique Brass
 CC (mm)


 SY10102 H25mm x L156mm
 128



Antique Brass SY10103 H27mm x L35mm



Antique Brass SY10106 H26mm x L30mm



# **Bedroom Handles**







Brushed Nickel	CC (mm)
<b>SY10125</b> H29mm x L182mm <b>SY10124</b> H31mm x LH363mm	160 320



Brushed Nickel	CC (mm)
<b>SY10141</b> H30mm x L136mm	128
<b>SY10140</b> H30mm x L168mm	160
<b>SY10139</b> H30mm x L200mm	192
<b>SY10138</b> H30mm x L288mm	288











Polished Chrome	CC (mm)
<b>SY10148</b> H30mm x L168mm <b>SY10147</b> H30mm x L200mm <b>SY10146</b> H30mm x L296mm	160 192 288





 Polished Chrome
 CC (mm)

 SY10045 H32mm x L250mm
 244





**Antique Pewter SY10149** H26mm x L31mm

# **Bathroom Handles**

32








**Polished Chrome SY9833** H20mm x L25mm



**Polished Chrome** CC (mm) **SY9830** H27mm x L42mm 32







**Polished Chrome** CC (mm) **SY9865** H20mm x L77mm 32




**Polished Chrome SY9832** H22mm x L34mm



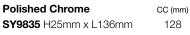
**Polished Chrome** CC (mm) **SY9831** H25mm x L34mm 16






# **Bathroom Handles**










 Polished Chrome
 CC (mm)

 SY9834 H27mm x L103mm
 96

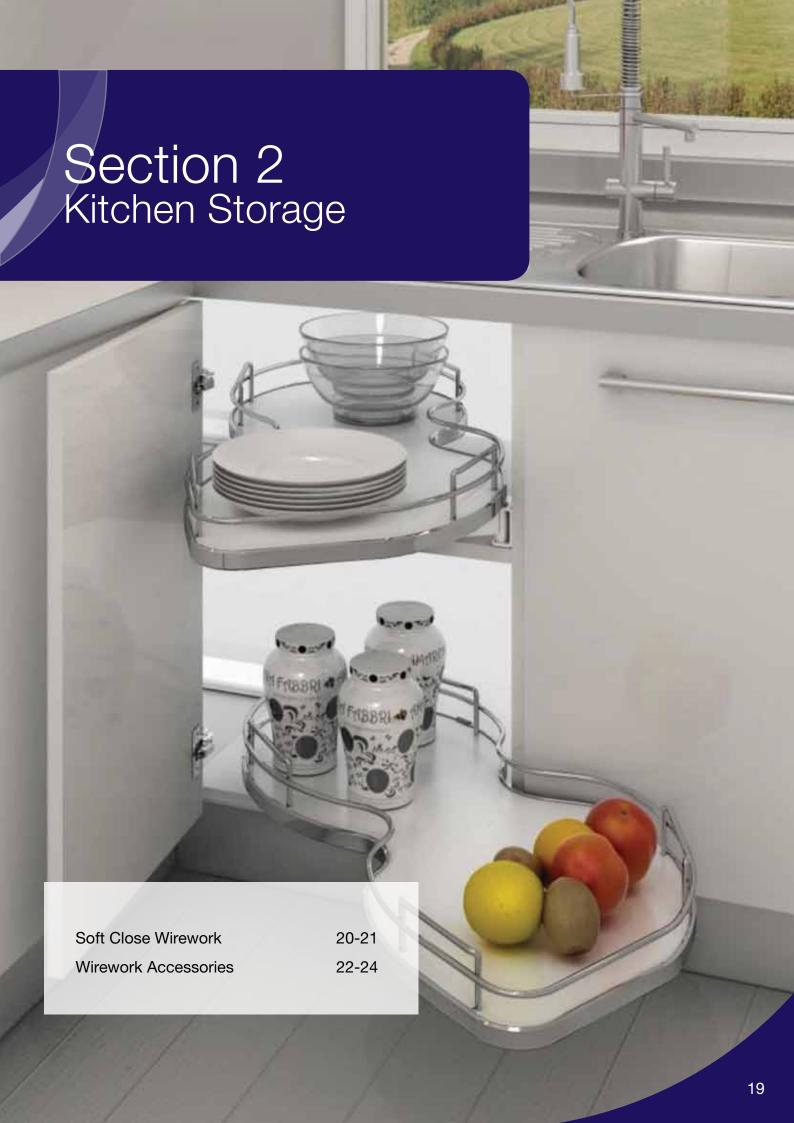




**Polished Chrome SY9750** H23mm x L32mm

If you cannot find what you are looking for please contact our experienced sales team on 0113 271 3200 who can source your requirements.






# **Soft Close Wirework**

Unhanded Corner Organiser



Soft Close Pull Out Bottle Rack



D485mm x W864mm x H550/690mm SY10010 (900mm carcase width)

- High quality chrome baskets Heavy duty frame Pull out corner with gas piston

- Reversible right and left with four baskets
- For door minimum 450mm

D425mm x W260/268mm x H525mm SY9633SC (300mm carcase width) D475mm x W110mm x H570mm

SY9627SC (150mm carcase width)



## Pull Out Column



## Octo Unit - base pull out



D450mm x W245mm x H1900/2100mm **SY9602SC** Tall Unit (300mm carcase width)
D450mm x W455mm x H1900/2100mm

SY9603SC Tall Unit (500mm carcase width)

D450mm x W405mm x H1200/1450mm **SY10011** Mid High Unit (450mm carcase width)

D450mm x W445mm x H1200/1450mm SY10012 Mid High Unit (500mm carcase width)

D450mm x W550mm x H1200/1450mm SY10013 Mid High Unit (600mm carcase width)

- Metallic grey column frame with full extension slide shelf mounted
- Fully adjustable with stroke end loading capacity 25 kg per shelf
- Upper and below automatic returns with piston individually packed per unit
- Capacity 100kg with chrome baskets
- Available in tall and mid high units
- Tall unit comes complete with 4 door brackets and 6 chrome baskets
- Mid high unit comes complete with 4 door brackets and 4 chrome baskets

## Grey/Chrome

D870mm x W460mm x H240mm SY10008LH 500mm LH pull out SY10008RH 500mm RH pull out D890mm x W500mm x H230mm SY10009LH 600mm LH pull out SY10009RH 600mm RH pull out

- Shelf mounted
- Loading capacity 25 kg per shelf
- Individually packed per unit



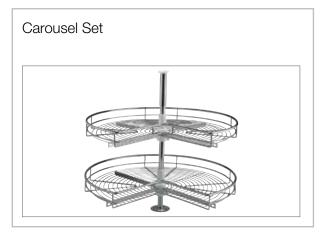
# Wirework Accessories



D440mm x W265mm x H140mm SY9999 (300mm carcase width) D440mm x W365mm x H140mm SY10000 (400mm carcase width) D440mm x W465mm x H140mm SY10001 (500mm carcase width) D440mm x W565mm x H140mm SY10002 (600mm carcase width) D440mm x W765mm x H140mm SY10003 (800mm carcase width) D440mm x W865mm x H140mm SY10004 (900mm carcase width)

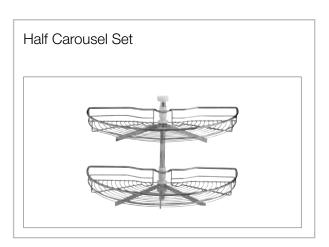
• Pull out basket with full extension





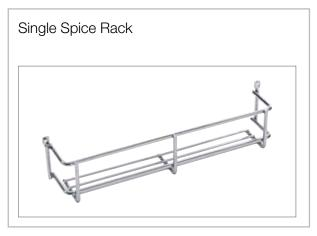
## SY9637

- 3/4 carousel
- 710mm diameter
- 2 level with pole fitting270 degree

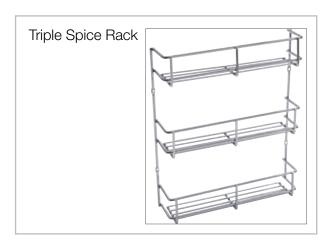


## SY9611

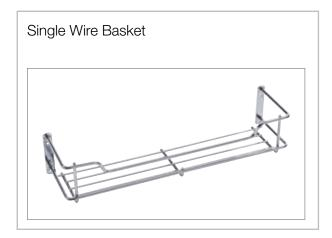
- Half carousel
- 750mm diameter
- 2 level with pole fitting180 degree



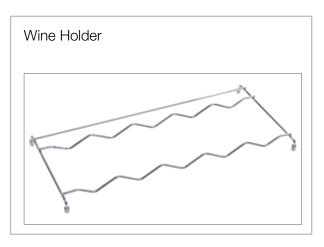
# **Chrome**D55mm x W300mm x H60mm **SY7701**D55mm x W400mm x H60mm **SY7702**



**Chrome**D55mm x W300mm x H60mm **SY7703**D55mm x W400mm x H60mm **SY7704** 

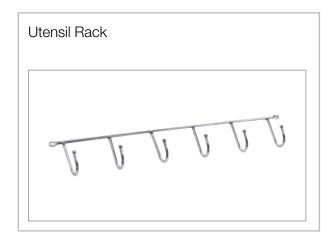


**Chrome**D100mm x W400mm x H78mm **SY7705**D225mm x W400mm x H78mm **SY7706** 



**Chrome**D220mm x W460mm x H20mm **SY7709**D220mm x W260mm x H20mm **SY7710** 

# Wirework Accessories



## Chrome SY7707

• 400mm Utensil Rack with 6 fixed hooks



## Chrome SY7708

• 1000mm Utensil Rack with 10 fixed hooks




## Wicker

W354mm x D419mm x H190mm **SY9621** (400mm cabinet width)
W454mm x D419mm x H190mm **SY9620** (500mm cabinet width)

W554mm x D419mm x H190mm **SY9622** (600mm cabinet width)

- Carcase thickness 18mm
- Complete with two runners

Individually boxed



## SY0402CC

60mm Dia x 870mm high

## SY0403CC

60mm Dia x 710mm high

- Chrome
- Box Quantity 1

## SY0402NI

60mm Dia x 870mm high

## SY0403NI

60mm Dia x 710mm high

- Brushed Nickel
- Box Quantity 1



Waste Bins26-27Miscellaneous28Worktop Profiles29-31Flooring Profiles32-34

# **Waste Bins**

# 12 Litre Waste Bin

## D290mm x W290mm x H340mm SY7750

• Made from plastic and stainless steel



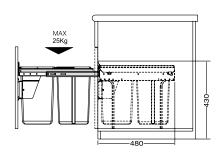
## D480mm x W350 x H430mm SY7753

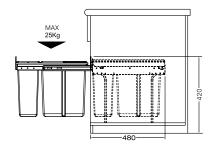
- 1 x 20 litre compartment
  2 x 10 litre compartments
  Minimum cabinet width = 400mm

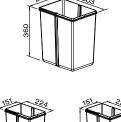


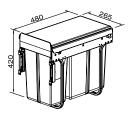
## D480mm x W265 x H420mm SY7754

- 1 x 20 litre compartment
  1 x 10 litre compartments
  Will fit 300mm unit

















## D480mm x W265 x H420mm SY7755

- 3 x 10 litre compartments
- Will fit 300mm unit



D480mm x W465 x H490mm SY7756

- 1 x 34 litre compartment
  2 x 17 litre compartments
  To fit 500mm unit only

- Runners to be fit to the side of the cabinet
- Door fix bin

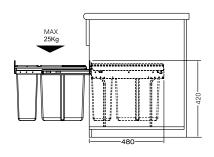


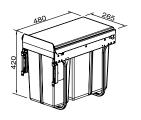
soft<sub>|</sub>

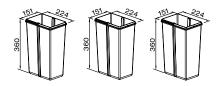
D494mm x W529 x H540mm SY7757

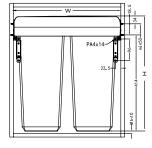
SY7757SC (soft close)

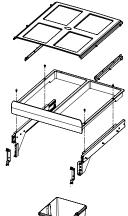
- 1 x 34 litre compartment
  2 x 17 litre compartments
  To fit 600mm unit

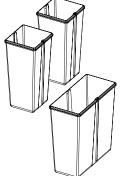


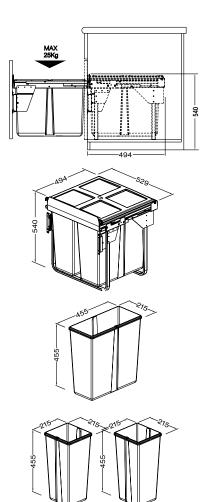












# Miscellaneous



## **Patterned Aluminium**

W764mm x D500mm

SY9875 (800mm cabinet width with notch)

W864mm x D500mm

SY9876 (900mm cabinet width with notch)

W464mm x D500mm SY9877 (500mm cabinet width)

W1164mm x D500mm

SY9878 (1200mm cabinet width with notch)

W564mm x D500mm SY9879 (600mm cabinet width) W964mm x D500mm

SY9880 (1000mm cabinet width with notch)

• Sealed rubber edges



## Stainless Steel

W600mm x H750mm

SY9634

W800mm x H750mm

SY9640

W900mm x H750mm SY9635



1m round 4" Hose Kit with Gravity Grille

SY0710WH

100mm Flat Channel Ducting Kit


SY0713WH

100mm Flat Channel Ducting Kit with

Horizontal Band SY0714WH


1m Round 5" Hose Kit with Gravity Grille

SY0741WH



## **Stainless Steel**

W596mm x D5.5mm x H18.5mm SY0729



## Aluminium silver anodised finish

W550mm x H80mm

SY0731

W600mm xH52mm

SY7711



## Stainless Steel

1 x L598mm x H40mm pierced 1 x L598mm x H21mm

SY0730 2 piece including fixings

• Instructions included



H38mm x W50mm x D488mm SY0849 2 piece bracket support pack



## **Polished Stainless Steel**

W35mm x D42mm x H39mm SY0061 Coat Hook with Fixing

Cocealed fixing



## **Aluminium**

460mm

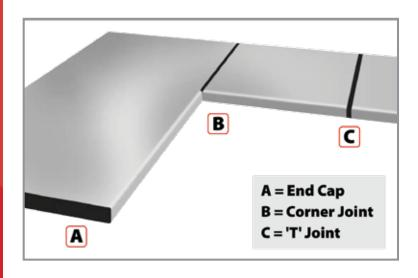
SY9628 2 arm towel rail

# Worktop Profiles



SPL Components offer a bespoke packaging service. Your trims can be packed in your own personalised sleeving where volumes permit.

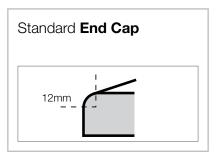
Please ask our staff for further details.



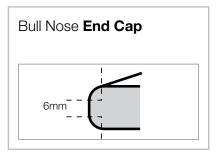


# **Worktop Profiles**

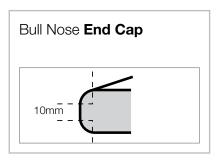




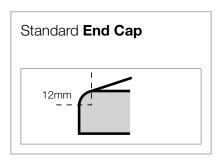
30mm Standard End Cap R12 AE30R12SBL Black AE30R12SET Satin Silver



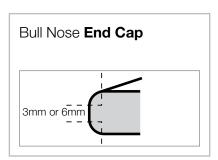
30mm Bull Nose End Cap R6 AE30R7BBL Black AE30R7BET Satin Silver



**40mm Bull Nose End Cap R10 AE40R10BBL** Black **AE40R10BET** Satin Silver

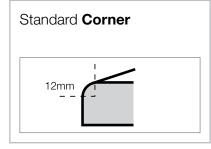


**40mm Standard End Cap R12 AE40R12SBL** Black **AE40R12SET** Satin Silver

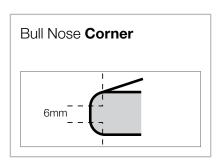


40mm Bull Nose End Cap R3
AE40R3BBL Black
AE40R3BET Satin Silver
40mm Bull Nose End Cap R6
AE40R6BBL Black
AE40R6BET Satin Silver

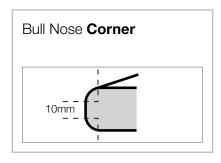




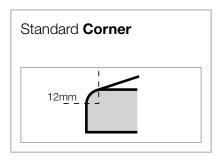
30mm Standard Corner R12 AC30R12SBL Black AC30R12SET Satin Silver



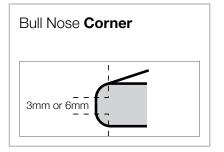
30mm Bull Nose Corner R6 AC30R6BBL Black AC30R7BET Satin Silver



**40mm Bull Nose Corner R10 AC40R10BBL** Black **AC40R10BET** Satin Silver



**40mm Standard Corner R12 AC40R12SBL** Black **AC40R12SET** Satin Silver

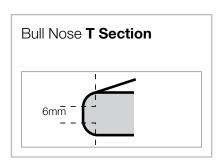


40mm Bull Nose Corner R3
AC40R3BBL Black
AC40R3BET Satin Silver
40mm Bull Nose Corner R6
AC40R6BBL Black
AC40R6BET Satin Silver

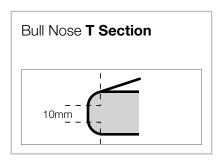


Standard **T Section** 

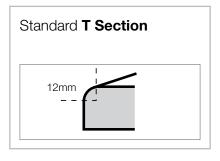
30mm Standard T Joint R12 AT30R12SBL Black AT30R12SET Satin Silver



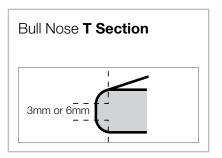
30mm Bull Nose T Joint R6 AT30R7BBL Black AT30R7BET Satin Silver



40mm Bull Nose T Joint R10 AT40R10BBL Black AT40R10BET Satin Silver

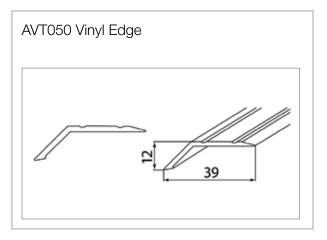


40mm Standard T Joint R12 AT40R12SBL Black AT40R12SET Satin Silver

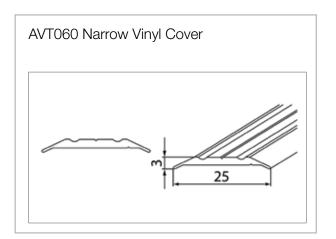


40mm Bull Nose T Joint R3
AT40R3BET Satin Silver
40mm Bull Nose T Joint R6
AT40R6BET Satin Silver

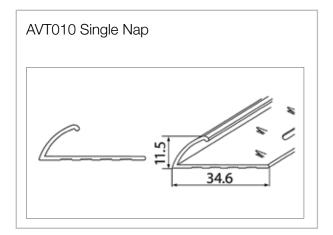
# Flooring Profiles



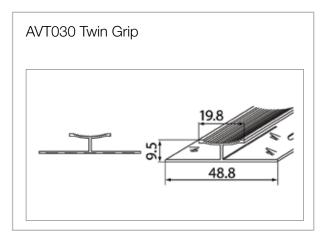
- Used where there is a difference in heights up to 4mm
- 900mm or 2700mm lengths in bright gold or silver



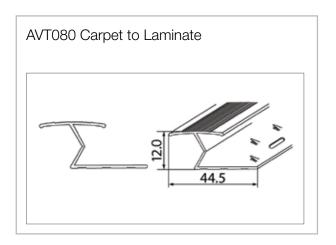
- 25mm wide
- Unobtrusive profile for joining two hard floor coverings of equal height
- 900mm or 2700mm lengths in bright gold or silver



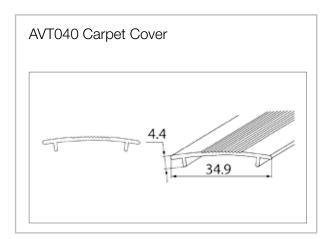
- Designed to finish the edge of a carpet where the adjoining floor is solid wood, vinyl or tile
- 900mm or 2700mm lengths in bright gold or silver



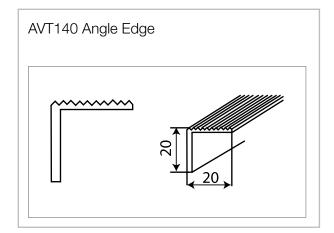
- Designed to finish the join between two carpets
- 900mm or 2700mm lengths in bright gold or silver



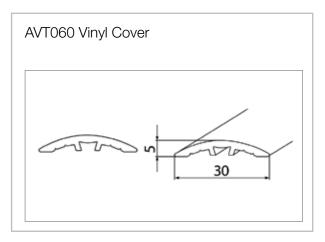
- For when there is a height variance of up to 9mm
- 900mm or 2700mm lengths in bright gold or silver



- With teeth designed to dig in and hold the carpet
- Used between two carpets/doorways
- 900mm or 2700mm lengths in bright gold or silver

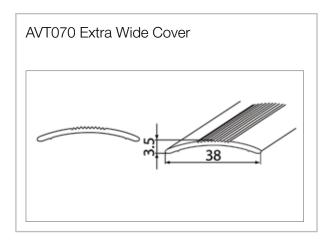


- Can also be used as a wall edge protector
- 900mm or 2700mm lengths in bright gold or silver

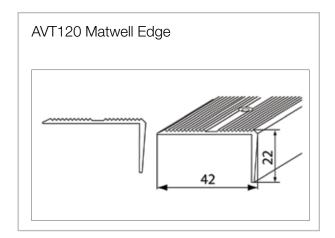


- Used between two hard floor coverings of equal height
- 900mm or 2700mm lengths in bright gold or silver

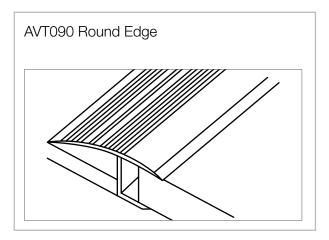
# Flooring Profiles



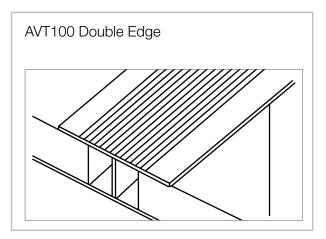
- 38mm wide for covering frayed or damaged carpet edges
- 900mm or 2700mm lengths in bright gold or silver



- For the surround of a matwell or edging for floor height variance of 15mm or more
- 900mm or 2700mm lengths in bright gold or silver



• For joining wood to different levels of adjacent flooring between 0 - 4mm



• For joining wood/laminate flooring 7 - 8mm

# Section 4 Kitchen Profiles









Linear Gola Profiles 36-37
Linear Gola Accessories 38-39
Glass 40

# **Linear Gola Profiles**

Sycamore offer a system of gola profiles that, thanks to their versatility, make it possible to satisfy every aesthetic and construction needs of the contemporary kitchens.

Also available in black, white and chrome.



## **Aluminium Finish**

L3900mm

## SY0776

Gola profile for hanging cabinets without soft lip shock absorber - to be used with 18mm thick panels.



## **Aluminium Finish**

L3900mm

## SY0777

Gola horizontal profile top trim



## **Aluminium Finish**

L3900mm

## SY0778

Gola horizontal profile mid trim matching.



Aluminium Finish
L3900mm
SY0779
Intermediate Gola vertical profile for column cabinets



Aluminium Finish
L3900mm
SY0780
Lateral Gola vertical profile for column cabinets



# Linear Gola Profiles - Accessories



**Aluminum finish SY0781** Gola Internal Corners



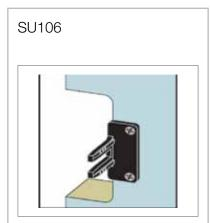
Aluminum finish SY0782 Gola End Caps left hand



Aluminum finish SY0782RH Gola End Caps right hand



**Aluminium finish SY0783** Gola End Caps



Black SY0784 Gola Fixing Clips



**Aluminum finish SY0785** Gola External Corners



Aluminum finish SY0786 Internal Corner - Mid Trim



**Aluminum finish SY0787** External corner 90°



# Glass



# Toughened

- Tempered Glass
- Ceramic Hot Plate
- Float Glass
- Flat Glass
- Curved Glass
- Clear Glass

# **Finishes**

- Screen Printed
- Polished Edges
- Arrised Edges
- Drilled Holes
- Odd Shapes
- Logo Printed

SPL Components offer a variety of glass to customer requirements. Product can be made as a bespoke item, or mass produced with the benefit of our stockholding facilities.

# Cabinet Glass Shelving


D250mm x W461mm x H6mm **SY0846** Cabinet width 500mm

• Toughened with polished edges









# Section 5 Lighting

COB LED Cabinet Lighting	42
Diffused High Output LED Cabinet Lighting	43
Designer High Output LED Cabinet Lighting	44
LED Plinth Lighting	45
High Output Cuisine LED Cabinet Lighting	46
SMD High Output LED Cabinet Lighting	47
SMD Diffused GX53 Cabinet Lighting	48
SMD Diffused LED Link Lighting	49
T5 Fluorescent Lighting	50
LED Shelves	51
IP65 Flexible LED Strip Lighting	52-53
12Vdc LED Power Converters	54
Remote Sensors and Dimmers	55
Switches and Dimmers	56
Pop Up Audio Unit	57
Power Tech Module with USB Ports	58
Evoline Port Cuisine	59
Fire Rated COB Dimmable LED IP65 Downlight	60
Anti Glare COB LED IP65 Downlight	61
5W and 9W LED Downlights	62-63
LED Lamps	64

# **COB LED Cabinet Lighting**

The new COB LED Cabinet Light uses the most up to date LED technology in the market place, with unrivalled output and levels of efficiency.



Power supply Colour appearance Colour temperature 12VDC Neutral White 4000-4500k









### Brushed Nickel Die Cast Fitting

D150mm x W126mm x H50mm **SY7567** 2 Light Kit **SY7553** Additional Light

Colour rendering index Ra 85
Luminous efficacy 79 lm/W
IP rating IP44
Wattage 3.3W

# COB LED Recessed Light

# Brushed Nickel or Polished Chrome Die Cast Fitting

Dia65mm x D14mm **SY7568** 2 Light Kit **SY7550** Additional Light

Colour rendering index Ra 85 Luminous efficacy 79 lm/W IP rating IP44 Wattage 3.3W



# Brushed Nickel or Polished Chrome Die Cast Fitting

Dia65mm x H16mm **SY7569** 2 Light Kit **SY7551** Additional Light

Colour rendering index Ra 85 Luminous efficacy 79 lm/W IP rating IP44 Wattage 3.3W

2 Light Kit consists of 1 x 15W Driver plus 2 fittings (Maximum No. 4)

# Diffused High Output **LED Cabinet Lighting**

The new Diffused High Output LED Cabinet Light has a 120 degree beam angle which fills the cabinet and eliminates dark spots.









Power supply Colour appearance

Colour temperature

12VDC Warm White/ **Neutral White** 3000-3500k/ 4000-4500k





### **Brushed Nickel Die Cast Fitting**

D140mm x W170mm x H26mm **SY7465** 2 Light Kit

SY7464 Additional Light Colour rendering index

Ra 84 Luminous efficacy 50 lm/W neutral white 48 lm/W

IP rating IP44 Wattage 2.6W

# Diffused LED Recessed Light



### **Brushed Nickel or Polished Chrome** Die Cast Fitting

Dia65mm x D15mm **SY7560** 2 Light Kit SY7453 Additional Light

Colour rendering index Luminous efficacy

IP rating IP44 2.6W Wattage

# Diffused LED Surface Light



### **Brushed Nickel or Polished Chrome Die Cast Fitting**

Dia65mm x H16mm **SY7463** 2 Light Kit SY7462 Additional Light

Colour rendering index Luminous efficacy

Ra 84 50 lm/W 48 lm/W IP44 2.6W

Wattage

IP rating

Ra 84

50 lm/W

48 lm/W

2 Light Kit consists of 1 x 8W Driver plus 2 fittings (Maximum No. 3)

Polished Chrome only available in Neutral White

# Designer High Output LED Cabinet Lighting

These unique Cabinet Lights are at the forefront of modern design.



Power supply Colour appearance Colour temperature 12VDC Neutral White 4000-4500k





# Brushed Nickel or White Metal/Plastic Fitting

L100mm x W100mm x H6mm **SY7625** 2 Light Kit **SY7543** Additional Light

Colour rendering index Ra 83 Luminous efficacy 44 lm/W IP rating IP20 Wattage 6W

V

# Diffused LED Circular Light

# Opal Surface Mounted Plastic Fitting

Dia80mm x H12.5mm **SY7502** 2 Light Kit **SY7487** Additional Light

Colour rendering index Luminous efficacy IP rating Wattage

Ra 85 52 lm/W IP20 2.5W

# Diffused LED Over Cabinet Light



### Polished Chrome Die Cast Fitting

IP rating

Wattage

D107mm x W90mm x H24mm **SY7626** 2 Light Kit

**SY7490** Additional Light Colour rendering index Luminous efficacy

g index Ra 86 icy 44 lm/W IP44 4W

2 Light Kit consists of 1 x 20W Driver plus 2 fittings

2 Light Kit consists of 1 x 8W Driver plus 2 fittings

2 Light Kit consists of 1 x 15W Driver plus 2 fittings

# **LED Plinth Lighting**

To match COB Cabinet Light, Diffused Cabinet Light and High Output Cabinet Light.





Power supply Colour appearance

Colour temperature

12VDC Warm White/ Neutral White 3000-3500k/ 4000-4500k





# Brushed Nickel Plastic Fitting

L35mm x W35mm x H6mm **SY7523** 3 Light Kit **SY7524** Additional Light

Colour rendering index Luminous efficacy IP rating Wattage Ra 80 45 lm/W IP20 1.5W

# Eyelid Plinth Light

### Brushed Nickel Die Cast Fitting

Dia32mm x D10mm **SY7295BN** 4 Light Kit

Colour rendering index Luminous efficacy IP rating Wattage

Available in Neutral White only



# **Brushed Nickel Die Cast Fitting**

Dia32mm x D10mm **SY7521** 4 Light Kit

Colour rendering index Luminous efficacy IP rating Wattage Ra 80 36 lm/W IP44 1W

3 Light Kit consists of 1 x 8W Driver plus 3 fittings

4 Light Kit consists of 1 x 8W Driver plus 4 fittings

Ra 80

IP44

1W

15 lm/W

4 Light Kit consists of 1 x 8W Driver plus 4 fittings

# High Output Cuisine LED Cabinet Lighting

This high output LED is the most cost effective solution to replace the Halogen Cabinet Light.







Power supply Colour appearance Colour temperature 12VDC Warm White/ Neutral White 3000-3500k/ 4000-4500k

High Output LED
Triangle Light



### **Brushed Nickel**

D150mm x W126mm x H50mm **SY7585** 2 Light Kit **SY7582** Additional Light

Colour rendering index

Luminous efficacy IP rating Wattage Ra 84 neutral white Ra 84 warm white 75 Im/W IP44 1.8W

# NEW

High Output LED Recessed Light



### **Brushed Nickel**

Dia65 x D10mm **SY7583** 2 Light Kit **SY7580** Additional Light

Colour rendering index

Luminous efficacy IP rating Wattage Ra 84 neutral white Ra 84 warm white 75 lm/W IP44 1.8W

# NEW

High Output LED Surface Light



### **Brushed Nickel**

Dia65mm x H16mm **SY7584** 2 Light Kit **SY7581** Additional Light

Colour rendering index

Luminous efficacy IP rating Wattage Ra 84 neutral white Ra 84 warm white 75 lm/W IP44 1.8W

2 Light Kit consists of 1 x 8W Driver plus 2 fittings (Maximum No. 3)

# SMD High Output LED Cabinet Lighting

These Designer Cabinet Lights are a must in all modern kitchens.

EMC SELV F W ( E ROHS



Power supply Colour appearance Colour temperature 12VDC Neutral White 4000-4500k



### **Polished Chrome**

L80mm x W80mm x H9mm **SY7201** 2 Light Kit **SY7196** Additional Light

Colour rendering index Luminous efficacy IP rating Wattage

Ra 85 48 lm/W IP20 2.5W

# SMD Square LED Cabinet Light



### Stainless Steel

L65mm x W65mm x H13.5mm SY7531 2 Light Kit SY7525 Additional Light

Colour rendering index Luminous efficacy IP rating Wattage Ra 85 48 lm/W IP20 3W

# SMD Round Glass Light



### **Brushed Nickel/Glass**

Dia100mm x D138mm x H45mm **SY7368** 2 Light Kit

**SY7288** Additional Light Colour rendering index Luminous efficacy IP rating

Wattage

Ra 84 54 lm/W IP20 3W

### SMD Over Cabinet Light



### Brushed Nickel or Polished Chrome Die Cast Fitting

D63mm x W120mm x H22mm **SY7372** 2 Light Kit

**SY7372** 2 Light Kit **SY7267** Additional Light

Colour rendering index
Luminous efficacy
IP rating
Wattage
Ra 80
58 Im/W
IP44
IP44
I.7W

2 Light Kit consists of 1 x 15W Driver plus 2 fittings

2 Light Kit consists of 1 x 15W Driver plus 2 fittings

2 Light Kit consists of 1 x 8W Driver plus 2 fittings

# SMD Diffused GX53 Cabinet Lighting

These GX53 Cabinet Lights are easy to install and produce market leading outputs. These fittings are mains voltage so no drivers are required.






Power supply Colour appearance

Colour temperature

240V Warm White/ Neutral White 3000–3500k/ 4000–4500k

## SMD GX53 Tri-Light



### **Brushed Nickel**

D154mm x W185mm x H50mm **SY7300** Single Light Kit (inc. lamp)

Colour rendering index Luminous efficacy 86 lm/W IP rating IP20 Wattage 5.5W

# SMD GX53 Recessed Light



### Aluminium

Dia96mm x D21mm **SY7303** Single Light Kit (inc. lamp)

Colour rendering index Ra 80 Luminous efficacy 86 lm/W IP rating IP20 Wattage 5.5W

## SMD GX53 Surface Light



### **Aluminium**

Dia96mm x H32mm

SY7303 Single Light Kit (inc. lamp)

Colour rendering index Luminous efficacy Ra 80 Rb/W IP rating IP20 Wattage 5.5W

# SMD Diffused LED Link Lighting

The SMD LED Link Light is a perfect alternative to fluorescent link lights. The link lights come complete with a diffused cover and have no visible LED points which provides a wide flood of light. The fittings are individually switched and fully linkable for ease of use and can be butt jointed to make longer lengths if desired.





Power supply Colour appearance Colour temperature Cable length

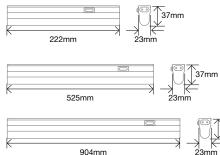
240V Neutral White 4000-4500k 1.5m



**SY7450** 3W 222mm **SY7451** 8.4W 525mm **SY7452** 12W 904mm Colour rendering index Luminous efficacy

IP rating Wattage

Ra 80 100 lm/W IP20 as listed



SY9564 Master control switch for link light range

- Can switch a bank of up to 6 lights from 1 point
- Ideal for installation that doesn't need to be controlled from the wall plate switch. Cuts down on wiring
- Simple plug in connector system
- No need for an electrician



### Accessories

SY9324 500mm Connecting Cable SY9556 1000mm Connecting Cable SY9325 3000mm Connecting Cable SY7496 1000mm Mains Cable with UK Plug

# **T5 Fluorescent Link Lighting**

Available in a variety of lengths, the T5 Fluorescent link light range is sure to offer an option for many different installations. They are also fully linkable with the cables included in the pack, or can be directly linked to each other to make longer lengths if desired.



Power supply Colour appearance Colour temperature Cable length 240V Warm White 3000-3500k 1.8m

# T5 Fluorescent Link Light



SY9300 6W 267mm SY9301 8W 343mm SY9303 13W 571mm SY9304 18W 640mm SY9305 24W 948mm SY9306 28W 1204mm Colour rendering index Luminous efficacy IP rating Wattage

Ra 86 51 lm/W IP20 as listed

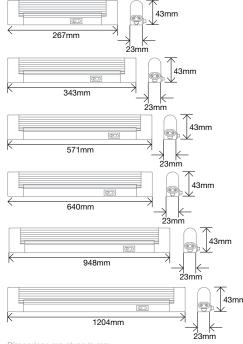
# Accessories

SY9324 500mm Connecting Cable
SY9556 1000mm Connecting Cable
SY9325 3000mm Connecting Cable
SY7496 1000mm Mains Cable with UK Plug

SY9564 Master control switch for link light range

- Can switch a bank of up to 6 lights from 1 point
- Ideal for installation that doesn't need to be controlled from the wall plate switch. Cuts down on wiring
- Simple plug in connector system
- No need for an electrician





# **LED Shelves**

The Diffused LED Shelf uses ground breaking technology to give smooth ambient light.







Power supply Colour appearance Colour temperature Cable length

240V Neutral White\* 4000-4500k

\* Excluding Multi Point Glass Shelf

LED Diffused Floating Shelf



**Aluminium** 

D206mm x L600mm x H72mm SY7417 10W Floating LED Shelf D206mm x L900mm x H72mm SY7418 15W Floating LED Shelf

IP rating Wattage as listed Maximum load 3kg

LED Diffused Box Shelf



### **Aluminium**

D200mm x L600mm x H47.5mm SY7499 Floating LED Shelf

IP rating Wattage 11W Maximum load 3kg

# LED Multi Point Floating Glass Shelf



### **Aluminium**

D60mm x L500mm x H65mm

SY9538A/WH 2.2W Floating LED Glass Shelf

D60mm x L600mm x H65mm

SY9495A/WH 2.6W Floating LED Glass Shelf

D60mm x L900mm x H65mm

SY9539A/WH 4.1W Floating LED Glass Shelf

IP rating IP20 Wattage as listed 3kg Maximum load

# **IP65 Flexible LED Strip Lighting**

# IP65 Flexible LED Strip









**Power supply** Colour appearance

12VDC Warm White/ **Neutral White/ Cool White** 3000-3500k/

Colour temperature

4000-4500k/ 5000-6000k as listed

Cable length LED per metre

60

IP65

SY7338A 3528 12VDC 500mm

SY7339A 3528 12VDC 1 metre

**SY7340A** 3528 12VDC 2 metre

Colour rendering index

Luminous efficacy IP rating Wattage

51 lm/W

4.8W per metre

Suitable LED Power Converters

SY7350A 20W/12VDC LED Power Converter

SY7351B 48W/12VDC LED Power Converter

10mm (w) x 2.5mm (d) 0 | 0 Maximum continuous run 10m Dimensions are given in mm

Flexible LED Strip is ideal for lighting many different areas in the kitchen. It can be used as plinth lighting, under cabinet lighting, under the worktop, and even on the top of cabinets to shine towards the ceiling. Aluminium extrusions are available to create a sleek look, which is particularly useful on kitchens without a pelmet. Our LED strip is available in 500mm, 1 and 2 metre lengths, and the last strip on a run can be cut to size at intervals at 50mm if required. Our experienced sales department can assist with LED Strip design and plans if required, please contact us for details.

Available in warm white, neutral white or cool white LED.

# Accessories

### SY7341A 100mm Corner

- a) SY7342A 500mm Bridge Cable (strip to strip connection)
- a) SY7343A 1M Bridge Cable g) SY7344A 2M Bridge Cable
- a) SY7345A 5M Bridge Cable
- b) SY7347A Y Splitter
- c) SY7348A Electronic Door Sensor SY7349A Pack of 10 U Brackets

## **Aluminium Extrusion**

- a) SY7388A 1M Recessed Extrusion
- a) SY7392A 2M Recessed Extrusion
- b) SY7367 1M Surface Mounted Extrusion
- c) SY7482 2M Surface Mounted Extrusion (including diffuser and caps
- d) SY7389 1M Angled Extrusion
- d) SY7409 2M Angled Extrusion
- (including diffuser and caps)


### LED Strip Kits


# 2m LED Starter Kit


SY7337A/WW, NW or CW


- Kit includes
- 1 x 1m LED Strip • 2 x 500mm LED Strips
- 1 x 20W LED Power converter
- (including distributor cable)
   1 x pack of 10 U Brackets













# **12VDC LED Power Converters**

All our LED drivers are produced for high quality and are compatible with all our 12Vdc Cabinet Lights.

EMC SELV  $\bigcirc$   $\bigcirc$   $\bigcirc$   $\bigcirc$   $\bigcirc$  ROHS

Power supply

12VDC

# 8W 12VDC LED **Power Converter**



L95mm x W46mm x D20mm SY9980B

Wattage Complete with:

• 3 way amp block

8W max

15W 12VDC LED Power Converter



L123mm x W43mm x D20mm SY9739A/MF

Wattage Complete with:

• 6 way amp block

20W 12VDC LED Power Converter



L147mm x W44mm x D23mm

SY7350A/MF

Wattage

15W max

Complete with: • 6 way amp block 20W max

Accessories

SY7496 1000mm Mains Cable with UK Plug (cables compatible with SY9739 A/MF and SY7350 A/MF)

# **Remote Sensors and Dimmers**

Our new 4 zone dimming remote control unit allows you to dim the brightness of our 12VDC LED lighting from 0-100% and is 4 channel, which enables one remote control to control 4 different areas/zones.

It transmits on radio frequency, up to an impressive 20 metres so your receivers can be out of sight, for example behind plinths or on top of cabinets. Dimming is achieved with simple installation and it also allows you to switch your lighting on and off with a remote control. The unit requires 2 x AAA batteries which are included.

Power supply

12VDC/24VDC 12 Amp (max)

# 4 Zone Remote Control Receiver



# **SY7544A** Receiver & Remote Control **SY7545** Additional Receiver

Wattage

144W max (across 2 circuits, 72W per circuit)

### 4 Zone Remote Control



# **Switches and Dimmers**

All our switches are compatible with all our Cabinet fittings (excluding mains voltage GX53).



Power supply 12VDC
Cable length 1m
Mounting Surface

# Touch Sensor Switch with Night Light



### Silver

D10mm x W30mm x L70mm

SY7194

IP rating IP20 Wattage 30W max

# Infra Red Door Sensor Switch



### Silver

D10mm x W30mm x L70mm

SY7195

IP rating IP20 Wattage 30W max

# Slide Touch Dimmer



### Aluminium

D10mm x W45mm x L94mm

SY7287

IP rating IP20 Wattage 40W max

(can also be recessed)

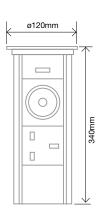
# Pop Up Audio Unit

The new motorised Pop Up Audio is a unique space saving idea, featuring 1 x UK socket, 1 X USB port, plus a bluetooth speaker suitable for linking up via your smart phone or tablet. This stunning new model will add an attractive yet functional touch to any office or kitchen space.





### Silver Top SY7714/A Motorised pop up audio with 1 x UK socket, 1 USB port and speaker Cut out size 102mm



# Power Tech Module with USB Ports

The Power Tech Module is a cost effective way of introducing sockets in to kitchen without the need of an electrician.



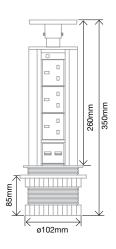


# Power Tech Module with USB Ports



# Silver, Black or Stainless Steel effect SY7192SI, BK or SS

3 x UK Sockets 2 x 1 amp USB Ports (5V) (suitable for charging iPhones) Cut out size 102mm



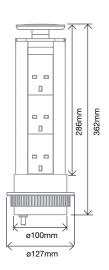
# **Evoline Port Cuisine**

Port Cuisine, the vertically or horizontally retractable power strip with three 60° sockets, is the perfect upgrade for kitchens of the highest standards. The high-quality aluminum housing can be raised with the press of the finger and lowered, flush with the working surface, even while in use. The see-saw cover allows room for the cords. All the plugs are accessible – but not in the way. This model is available with silver top, or stainless steel, but various finishes and colour options are available for special order, please contact our sales team with your requirements.





Silver or Stainless Steel Top SY9737 (silver top) SY9737SS (stainless steel top) 3x UK Sockets Cut out size 100 - 102mm



# Fire Rated COB Dimmable LED IP65 Downlight

Featuring a COB LED in either 3000k or 4000k colour renditions this new downlight offers a complete range of features all from one fitting. It is fully dimmable from most standard wall dimmers, is fire rated, IP65 rated and includes the power converter, which also has an IP65 rating.

The light output from the luminaire is equivalent to a 50W GU10 halogen lamp but due to the latest COB technology it uses 85% less energy, helping to save money and the environment.





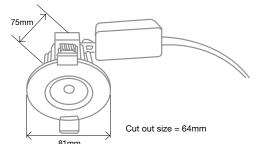
# Fire Rated COB Dimmable LED IP65 Downlight



230V Power supply Warm White/ Colour appearance **Neutral White** Colour temperature 3000-3500k/ 4000-4500k Ra80 Colour rendering index 60 lm/W Luminous efficacy Luminous flux 480 lm IP rating IP65 Wattage 8W

SY7578/3000 IP65 Fire Rated COB Dimmable LED Downlight 3000k

SY7578/4000 IP65 Fire Rated COB Dimmable LED Downlight 4000k



# Anti Glare COB LED IP65 Downlight

This new downlight features a COB LED in either 3000k or 4000k colour renditions and is IP65 rated making it suitable for use within a bathroom.

The light output from the luminaire is equivalent to a 50W GU10 halogen lamp, but due to the latest COB technology it uses 85% less energy, helping to save money and the environment.







230V Power supply Warm White/ Colour appearance **Neutral White** Colour temperature 3000-3500k/ 4000-4500k Ra80 Colour rendering index 60 lm/W **Luminous efficacy** Luminous flux 480 lm IP rating IP65 Wattage

**Brushed Nickel** 

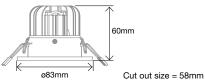
**SY7597BN/3000** IP65 COB LED Downlight 3000k

**SY7597BN/4000** IP65 COB LED Downlight 4000k

Chrome

SY7597CC/3000 IP65 COB LED Downlight 3000k

SY7597CC/4000 IP65 COB LED Downlight 4000k



# **5W COB LED Downlights**

This range of COB LED Downlights is a cost effective way of introducing up to date technology in to every room.





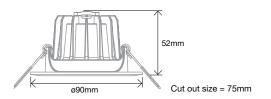
Power supply
Colour appearance
Colour temperature
Colour rendering index
Luminous efficacy
Luminous flux
IP rating

Wattage

240V Neutral White 4000-4500k Ra82 65 lm/W 352 lm IP44 fixed IP20 tilt 5W

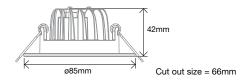








White
Dia85mm x D42mm
SY7415WH



SY7586 Emergency Pack for 5W and 9W Ceiling Lights (SY7413/4/5/6)

- For use only with SY7413/4/5/6 ceiling lights
- 3 hour emergency battery pack
- Plug in installation



# **9W COB LED Downlights**

This 9W COB LED Downlight is a direct replacement for 50w low voltage.





Power supply
Colour appearance
Colour temperature
Colour rendering index
Luminous efficacy
Luminous flux
IP rating

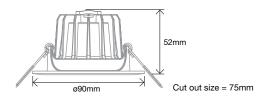
Wattage

Neutral White 4000-4500k Ra83 54 lm/W 599 lm IP48 fixed IP20 tilt 9W

240V

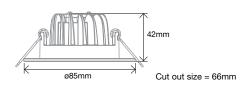


# White Dia90mm x D52mm SY7414WH





White
Dia85mm x D42mm
SY7413WH



SY7586 Emergency Pack for 5W and 9W Ceiling Lights (SY7413/4/5/6)

- For use only with SY7413/4/5/6 ceiling lights
- 3 hour emergency battery pack
- Plug in installation



# **LED Lamps**





Power supply Colour appearance

Colour temperature

240V Warm White/ Neutral White/ Cool White\* 3000-3500k/ 4000-4500k/ 5000-5500k\*

# COB LED 4W Non Dimmable GU10 Lamp



### Dia50mm x D55mm **SY7549WW, NW or CW**

Colour rendering index Ra 80 warm white

Ra 80 neutral white Ra 80 cool white

Luminous efficacy 55 lm/W warm white 57 lm/W neutral white

57 Im/W cool white

Luminous flux 230 lm Wattage 4W

# COB LED 6W Non Dimmable GU10 Lamp



# Dia50mm x D54mm **SY7534WW, NW or CW**

Luminous efficacy

Colour rendering index Ra 80 warm white

Ra 83 neutral white
Ra 80 cool white
75 Im/W warm white
78 Im/W neutral white

85 lm/W cool white

Luminous flux 430 ln Wattage 6W

# COB LED 6.5W Dimmable GU10 Lamp



### Dia50mm x D57mm **SY7456WW, NW or CW**

Luminous efficacy

Colour rendering index Ra 80 warm white

Ra 83 neutral white
Ra 80 cool white
72 Im/W warm white

73 Im/W neutral white 85 Im/W cool white

Luminous flux 475 lm Wattage 6.5W

# GX53 LED Diffused Lamp



# Dia74.5mm x D28mm **SY7278WW or NW**

Colour rendering index Luminous efficacy Luminous flux Wattage Ra 86 neutral white 86 lm/W 473 lm 5.5W

<sup>\*</sup> excluding GX53 Diffused Lamp

# Section 6 Drawer Box





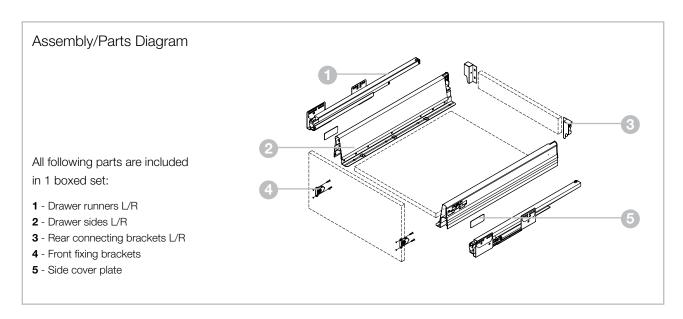


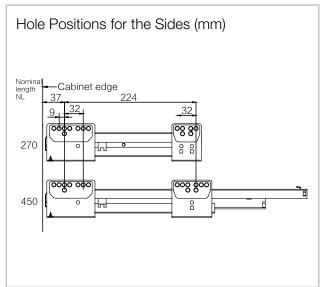


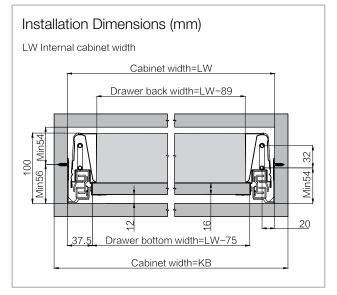
Soft Close Drawer Installation Guide 66
Soft Close Drawers 67-68
Drawer Box Accessories 69-70
Soft Close Drawer Dimensions 71
Drawer Box Accessories 72-74



# Soft Close Drawer Installation Guide







# **Soft Close Drawers**

Inset Pantry Drawer Sets 1 and 2





The following accessories can be added to to make a Pantry Drawer. Options are available for 86mm height drawers (set 1), or 204mm height drawers (set 2).

### Set 1

Metal Drawer front & 2 front corner brackets for 86mm Soft Close Drawer.

**SY6127** Set 1 for 450mm width

**SY10080** Set 1 for 500mm width

SY6130 Set 1 for 600mm width

SY6132 Set 1 for 800mm width

**SY6134** Set 1 for 900mm width

SY6136 Set 1 for 1000mm width

### Set 2

Metal Drawer front, rail, 2 front corner brackets & dark grey handle for 204mm Soft Close Drawer.

**SY6128** Set 2 for 450mm width

**SY6129** Set 2 for 500mm width

**SY6131** Set 2 for 600mm width

**SY6133** Set 2 for 800mm width **SY6135** Set 2 for 900mm width

**SY6137** Set 2 for 1000mm width

Please note for the 204mm version you will also need to order the set of additional drawer sides (SY10042), the set of rear brackets (SY10043), and a set of gallery rails (SY10044).

# **Soft Close Drawers**

\* For installation and technical data please see pages 66 + 71



D270mm x W86mm **SY6100** Soft Close Drawer



D450mm x W86mm **SY10041** Soft Close Drawer

**SY10042** Set of additional drawer sides to make 204mm overall height **SY10043** Set of rear brackets to adjust height of SY10042 to 204mm **SY10044** Set of gallery rails to fit SY10042 for high sides



# **Drawer Box Accessories**

# Dividing Gallery Kits Set 6






### Set 6

Inter Dividing Gallery Kit includes 2 horizontal rails, 3 cross rails, 4 T Connectors, 6 clips & 6 ends.

**SY6149** Set 6 for 600mm width



### Set 7

Metal Backs 86mm.

**SY6107** Metal back for 300mm width **SY6107A** Metal back for 350mm width

SY6109 Metal back for 400mm width

**SY6111** Metal back for 450mm width

SY6113 Metal back for 500mm width

SY6117 Metal back for 600mm width

SY6119 Metal back for 800mm width

SY6121 Metal back for 900mm width

**SY6123** Metal back for 1000mm width **SY6125** Metal back for 1200mm width

# soft ose

### Set 7

Metal Backs 204mm.

SY6108 Metal back for 300mm width

SY6110 Metal back for 400mm width

**SY6112** Metal back for 450mm width **SY6114** Metal back for 500mm width

SY6116 Metal back for 550mm width

SY6118 Metal back for 600mm width

SY6120 Metal back for 800mm width

SY6122 Metal back for 900mm width

SY6124 Metal back for 1000mm width

SY6126 Metal back for 1200mm width

# **Drawer Box Accessories**

# Acrylic Drawer Side Hanging Panels Set 3





### Set 3

Acrylic drawer side hanging panel set includes 2 pieces of acrylic glass panels plus 4 pieces of connectors.

Please note this will make 164mm height only.

**SY6139** Set 3 for 450mm depth drawer **SY6141** Set 3 for 550mm depth drawer

Please note you will also need to order the set of rear brackets (SY10043), and a set of gallery rails (SY10044). The metal backs are an optional extra.

# Vertical & Horizontal Dividing Kits Sets 4 and 5





### Set 4

Vertical & Horizontal Dividing Kit includes 1 Panel and 2 connectors.

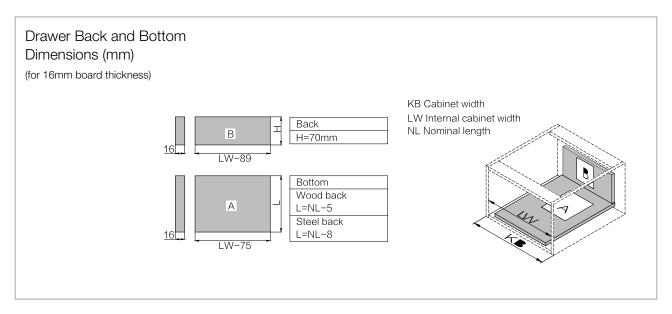
**SY6143** Set 4 for 500mm width **SY6144** Set 4 for 600mm width **SY6145** Set 4 for 800mm width **SY6147** Set 4 for 1000mm width

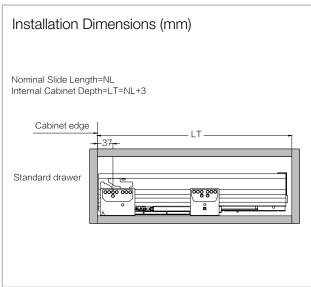
### Set 5

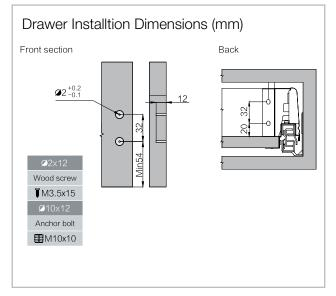
Vertical Dividing Panel includes 1 Panel & 2 connectors

SY6148 Set 5 for Soft Close Drawer

# **Soft Close Drawer Dimensions**








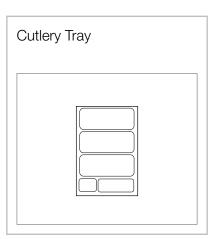
# **Drawer Box Accessories**





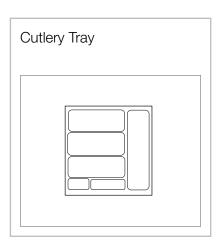
### SY6160

- Size: 300mm (actual 422mm x 200mm)
- Quantity: 25 per pack



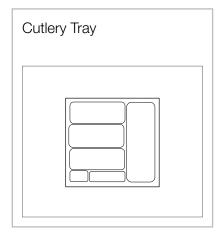
### SY6161

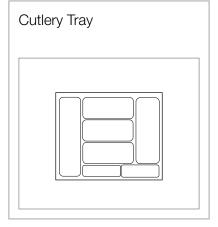
- Size: 400mm (actual 422mm x 300mm)
- Quantity: 25 per pack

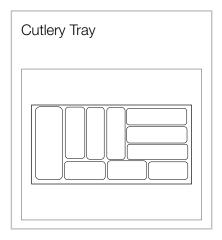


### SY6162

- Size: 450mm (actual 422mm x 350mm)
- Quantity: 25 per pack







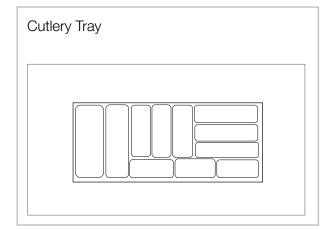
#### SY6163

- Size: 500mm (actual 422mm x 400mm)Quantity: 25 per pack

#### SY6164

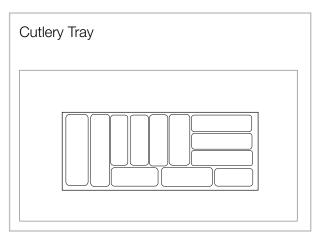
- Size: 600mm (actual 422mm x 500mm)Quantity: 25 per pack

- Size: 800mm (actual 422mm x 700mm)
- Quantity: 10 per pack



#### SY6166

- Size: 900mm (actual 422mm x 800mm) Quantity: 10 per pack



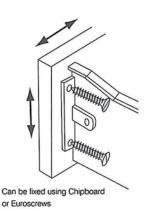
- Size: 1000mm (actual 422mm x 900mm) Quantity: 10 per pack

## **Drawer Box Accessories**

# Metal Sided Drawers

#### RAL9010

L300mm x H86mm SY0389R 10 Sets L400mm x H86mm SY0541 10 Sets L500mm x H86mm SY0542 10 Sets L450mm x H86mm SY0154R 10 Sets L450mm x H150mm SY0156R 10 Sets L400mm x H150mm SY0540 10 Sets

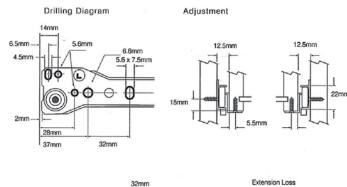


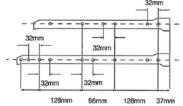
- Self closing system, anti noise epoxy powder treated
- Includes 64mm front fixing bracket with 1.5mm horizontal adjustment and 1.5mm vertical adjustment
- Can be fixed using chipboard or euroscrews

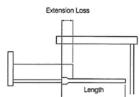


• Bottom fix


White RAL 9010 450mm SY0157R 20 Sets 400mm SY0372R 20 Sets 350mm SY0641 20 Sets 300mm SY0640 20 Sets







# Section 7 Hinges & Mounting Plates



## **Click Hinges and Mounting Plates**

## 95° Clip on Hinge and Mounting Plate



#### SY0135S

- For 18mm carcase
- Complete with euro screws
- Plate height 2mm
- Cup drilling 35mm

## 165° Clip on Hinge and Mounting Plate



#### SY0150S

- For 18mm carcase
- Complete with euro screws
- Plate height 2mm
- Cup drilling 35mm

## 95° Slide on Hinge and Mounting Plate



#### SY0134S

- For 18mm carcase
- Complete with euro screws
- Plate height 2mm
- Cup drilling 35mm

## 165° Slide on Hinge and Mounting Plate



#### SY0136S

- For 18mm carcase
- Complete with euro screws
- Plate height 2mm
- Cup drilling 35mm

#### 165° Soft Close Clip on Hinge and Mounting Plate



#### SY0733

- For 18mm carcase
- Complete with euro screws
- Plate height 2mm
- Cup drilling 35mm

## 95° Soft Close Clip on Hinge and Mounting Plate



#### SY0732S

- For 18mm carcase
- Complete with euro screws
- Plate height 2mm
- Cup drilling 35mm



#### SY0732AC

• Arm cover for SY0732S



#### SY0732CC

• Cup cover for SY0732S



**SY0841** Bi fold Hinge **SY0841/P** Mounting Plate

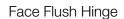
- For 18mm carcaseComplete with euro screwsPlate height 2mmCup drilling 35mm



#### SY0931

- For glass doorsPlate height 2mmCup drilling 26mm

Pack contents: 2 hinges with cup fitting 2 plates





#### SY0449

- 110° openingBox quantity 100

95° Boss Straight Arm Hinge



#### SY0140

- For 15mm carcase
- Cup drilling 26mm

## **Click Hinges and Mounting Plates**

#### 26mm Boss Hinge with 8mm Crank



- For 15mm carcase
- 8mm cranked

SY0141

• Cup drilling 26mm

#### 26mm Boss Hinge with 15mm Crank



#### SY0142

- For 15mm carcase
- 15mm cranked
- Cup drilling 26mm

#### Mounting Plate for Boss Hinges



#### SY0143

- For 15mm carcase
- Complete with euro screws
- Plate height 4mm

#### Dowel Fix Two Way Hinge and Mounting Plate

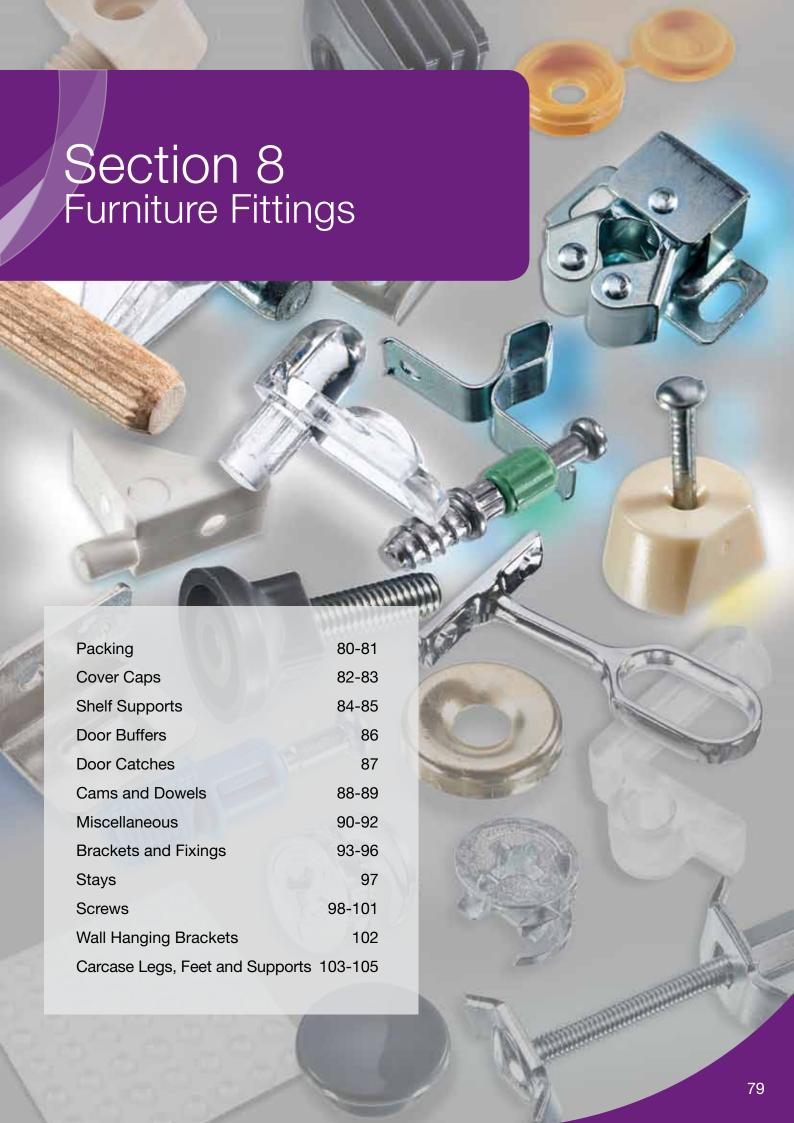




If you cannot find what you are looking for please contact our experienced sales team on 0113 271 3200 who can source your requirements.

#### SY9863

- For 15mm carcase
- Plate height 4mm
- Cup drilling 26mm
- 10mm dowel fix
- Slide on



## **Packing**


SPL Components Ltd have invested heavily in machinery and equipment to offer a bespoke packaging service for our components.

Whatever the mix or quantity of components we can offer packs to suit every combination, from the component packs, to the hinge packs, to the handle packs.

With our image printing facility we can produce packs that have customer detail, including barcode if required.







## **Cover Caps**



#### **Plastic**

**SY0019** A6mm x B8mm x C3mm **SY0018** A7mm x B9mm x C4mm **SY0002** A8mm x B10mm x C5mm

- Various colours available
- Box Quantity 10,000 each

**SY0001** A5mm x B8mm x C4mm **SY0003** A10mm x B12mm x C3mm

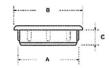
- Various colours available
- Box Quantity 20,000 each





**SY0004** A35mm x B38mm x C7mm

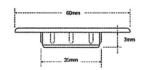
- Various colours available
- Box Quantity 1,000





#### **Plastic** SY0005

- Various colours available Box Quantity 500





#### **Plastic** SY0008

- Various colours available
- Box Quantity 500





#### Plastic SY0009

- Various colours available Box Quantity 10,000





#### Plastic SY0074

- Various colours available Box Quantity 10,000

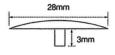




#### **Plastic**

**SY0088** 18mm

- Various colours available Box Quantity 5,000





**SY0651** 18mm x 8mm

• Box Quantity 1000

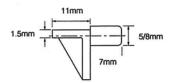


## **Shelf Supports**



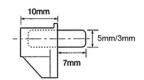
Plastic 5mm hole diameter SY0012BR Dark Brown SY0012WH White

• Box Quantity 10,000 each





Clear Plastic, Metal Pin SY0102 5mm SY0102/3mm 3mm • Box Quantity 1,000 each





Plastic with Nail SY0302BE Beige SY0302BR Brown SY0302WH White

• Box Quantity 1,000 each

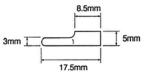




#### Metal

SY0329 5mm Zinc Plated

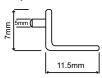
• Box Quantity 2.000



#### Metal

SY0318 5mm Zinc L Shaped

• Box Quantity 1,000





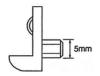
#### SY0433

- For 5mm hole diameter
- Box Quantity 6,500



#### Clear Glass SY0341

- For 5mm hole diameter
- Box Quantity 1,000





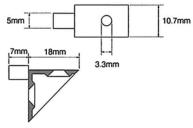
White SY0452 • Box Quantity 1,000



**SY0606** 

Transparent

• Box Quantity 2,000







## 5mm



#### SY0830

- For 16mm board
- For 5mm hole diameter
- Box Quantity 1,000

## **Door Buffers**

Transparent Door Buffer

**SY0011** S/A Door Buffers (in 2's)
• Box Quantity 10,000

## Transparent Door Buffer – Domed



**SY0015A** 9mm diameter s/a sheet of 49 **SY0235** 8mm diameter s/a in 2's **SY0360** 10mm s/a Clear Door Buffer

• Box Quantity 10,000 each

#### Door Buffer - Soft Close



**SY0436** Salice Side Mount Door Damper **SY0437** Salice Mounting Bracket

• Box Quantity 1,000 each

#### Door Damper and Catch



SY0770A Grey SY0770WH White

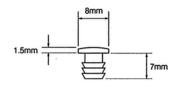
• Box Quantity 1,000 each

#### Door Buffer



SY0103 Clear

• Box Quantity 1,000



#### Clear Door Buffer



**SY0807** Clear Door Buffer, 11.1mm in 2's **SY0808** Clear Door Buffer, 16mm in 2's

• Box Quantity 1,000 each

## **Door Catches**



**SY0126A** Roller Catch White • Box Quantity 250

SY0126B Plate for SY0126A White

Box Quantity 1,000



L32mm W28mm H14mm **SY0255ZP** Zinc
• Box Quantity 1,000



**SY0127WH** Magnetic Catch White (3–4kg)
• Box Quantity 1,000

If you cannot find what you are looking for please contact our experienced sales team on 0113 271 3200 who can source your requirements.



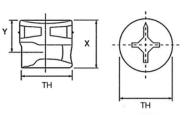
## **Cams and Dowels**

Bright Zinc Cams



**SY0914** X12mm x Y10mm mini cam **SY0344** X15mm x Y13mm x TH18mm **SY0415A** X15mm x Y12mm x TH15mm

• Box Quantity 2,000 each







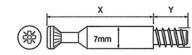
#### **Green Twister**

**SY0416** X24mm x Y8mm, Thread Euro **SY0417** X34mm x Y8mm, Thread Euro

#### Metal

**SY10029** X34mm x Y8mm, Thread Euro

• Box Quantity 2,000 each



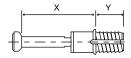




#### **Metal and Plastic**

**SY0721** 20mm x 10.5mm x TH8mm

• Box Quantity 2,000

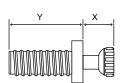


Dowel



**SY0883** System 6 dowel O/L 20mm, 10.5mm, 8mm, 8mm Thread

Box Quantity 2,000

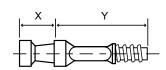


Dowel



**SY0882** 7x24mm twinstart dowel **SY0881** 7x34mm twinstart dowel

• Box Quantity 2,000 each





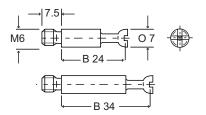
**SY0909** O/L 68mm x Dia7mm

• Box Quantity 2,000



**SY0911** 7x24mm M6 zinc dowel **SY0910** 7x34mm M6 steel dowel


• Box Quantity 2,000 each



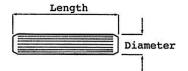
If you cannot find what you are looking for please contact our experienced sales team on 0113 271 3200 who can source your requirements.



**SY0896** 24x10mm quick fit dowel
• Box Quantity 2,000



\$Y0048 Dia6 x L30mm \$Y0081 Dia8 x L30mm \$Y0090 Dia5 x L25mm \$Y0179 Dia8 x L35mm \$Y0180 Dia10 x L40mm \$Y0181 Dia10 x L30mm \$Y0273 Dia6 x L40mm \$Y0330M Dia8 x L25mm \$Y0754M Dia8 x L28mm \$Y10090 Dia5 x L30mm





## Miscellaneous

#### Modesty Blocks



#### SY0006

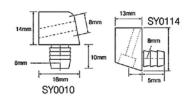
- Available in:-Beech, Beige, Black, Dark Brown, White, Light Grey, RAL 900
- Box Quantity 1,000 each

#### Worktop Blocks



#### SY0010

- Available in:-Beige, Brown, Special Grey, White
- Box Quantity 4,000 each



#### **KD Blocks**



#### SY0007

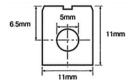
- White
- Box Quantity 1,000

#### Barrel Nut



#### SY0043

- White
- Box Quantity 5,000



#### Snap Fix Support



SY0752 snapfix support 16-5

- WhiteBox Quantity 1,000

#### Metal

SY0753 screw for snapfix support

• Box Quantity 1,000

#### Child Lock



SY0884 Chilld Lock Set

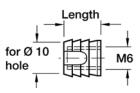
• Box Quantity 5



### Plastic SY0913 M6X11X11 Nylon Insert

Box Quantity 1,000

for 10mm Hole





#### Plastic

SY0643 Limed Oak SY0644 Cherry SY0645 Putty SY0646 Cream SY0647 Light Oak SY0648 White SY0649 Montana Larch

- Box Quantity 2,000 eachAlso available in packs of 500



38x38x25mm square with 10mm hole SY0894 Black

25x25x20mm square **SY0924** Grey

40x20x25mm rectangular

SY0926 Black

25x25x25mm square block

SY0927 Black

• Box Quantity 1,000 each



**SY9870** 1500mm (for board 15/16mm) **SY9871** 2400mm (for board 15/16mm) **SY9872** 2800mm (for board 15/16mm)

**SY9873** 3050mm (for board 18/19mm)

• Box Quantity 200 each

## Miscellaneous



SY0116 Ankadrive Cavity Wall Fixing 8mm • Box Quantity 100



SY0312 No 8 Screw Cup EB • Box Quantity 4,000



SY0073 15g PVA Glue Sachet • Box Quantity 1,000

**SY0073/TUBE** 15g PVA Glue Tube

• Box Quantity 1,000



**SY0340** No 10 Jointing Biscuit **SY0263** No 20 Jointing Biscuit

Box Quantity 250

## **Brackets and Fixings**



**SY10047** 50mm x 50mm Corner Bracket, Zinc Plated

• Thickness 1mm



**SY0130RA** 190mm x 19mm RAL9001 **SY0130ZP** 190mm x 19mm Zinc Plated

• Thickness 3mm



**SY0045** 40 x 40 x 16mm Bracket Self Colour

• Thickness 1.8mm



**SY0635** 25 x 25 x 17mm Bracket

• Thickness 1.6mm



**SY0435** 68 x 43 x 20mm Bracket

• Thickness 2mm



**SY0042** 19 x 19mm Bracket

• Thickness 1.2mm

## **Brackets and Fixings**



**SY0636** 32mm x 13mm x 14mm Bracket

• Thickness 1.2mm

Self Colour Flushmount Bracket

**SY0131** 36mm x 35mm Bracket

- Thickness 1.1mm
- Two fittings interlock to make lift off mounting plate



SY0046 63mm x 39mm Wall Plate

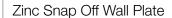
• Thickness 1.6mm

Zinc Wall Plate



**SY0657** 48mm x 35mm Wall Plate

• Thickness 1.6mm





**SY0639** 130mm x 25mm Wall Plate

• Thickness 2mm

Zinc Pointing Plate



SY0632 50mm x 38mm Pointing Plate

• Thickness 2mm

#### Zinc Left Hand & Right Hand Bracket



SY0701LH SY0701RH 47mm x 24mm x 18mm Bracket • Thickness 1.5mm



**SY0047** 38mm x 25mm x 28mm Stretcher Plate

• Thickness 1.5mm



**SY0637** 32mm x 16mm Bracket

• Thickness 2mm

#### Dap Rail & Bracket



SY0736 1000mm Dap Rail (Satin Anodised Rail) SY0737 50mm Bracket to suit Dap Rail

#### Worktop Bolts



**SY0044** 65mm Length **SY0021** 150mm Length

#### Plinth Clip



SY0642 Plinth Clip - Sprung Metal

## **Brackets and Fixings**



**SY0756** 30mm x 15mm Oval Tube • Length 3 metres

**SY0760** 30mm x 15mm 90° Bend Oval Tube

• Length 1.5 metres



**SY0107CH** Oval End Support
• Box Quantity 1,000 each



**SY0473CH** Oval Centre Support • Box Quantity 50

Chrome Wardrobe rail and Fittings

SY0274 Chrome Wardrobe Rail

- Length 2.5 metres
- Diameter 19mm

SY0685 End Supports

• Diameter 19mm

## **Stays**

#### Lift Up Flap Stay – Right Hand



#### **SY0163** 206mm x 9mm

- End bracket 44 x 14mm
- Nickel finish
- Box Quantity 100

#### SY0164 Housing

- End bracket 14 x 45mm
- White
- Box Quantity 100

#### Duo Stay



**SY0556** Duo Stay Nickel Plated with Brackets

- Assembly example
- Diverse fixing positions allow different opening angles
- Box Quantity 1

#### Top Box Hinge



**SY0075** LH Sprung **SY0076** RH Sprung **SY0077** RH Unsprung

- Opening 175°
- Box Quantity 100

#### Gas Stay/Piston



AGASPIST50N 50N AGASPIST80N 80N AGASPIST100N 100N AGASPIST120N 120N AGASPIST150N 150N

• Box Quantity 100

#### Slide Bolt



#### **SY9864** 70mmx 16mm

- Nickel finish
- Box Quantity 100

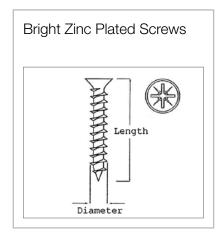
#### Strike Plate



#### SY9866

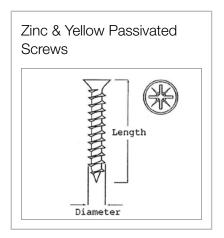
- Strike plate for SY9864
- Nickel finish
- Box Quantity 100

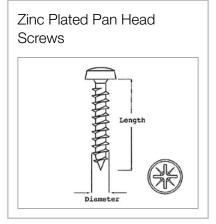
## Screws

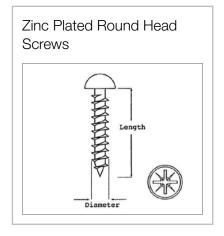


	Imperial Dia x L (")	Metric Dia x L (mm)
SY0196	$4 \times \frac{1}{2}$	2.5 x 13
SY0280		3 x 13
SY0557		3 x 16
SY0198		3.5 x 20
SY0023		3.5 x 25
SY0025		3.5 x 20
SY0024		3.5 x 12
SY0034		3.5 x 15
SY0051		3.5 x 38
SY0052		3.5 x 45
SY0337	6 x 2	3.5 x 50
	$7 \times ^{3/4}$	-
SY0199	7 x 1	-
SY0202	8 x <sup>1</sup> / <sub>2</sub>	-
SY0053		4 x 15
SY0054		4 x 20
SY0033		4 x 25
SY0224		4 x 28
SY0056		4 x 30
SY0057		4 x 38
SY0200		4 x 45
SY0026		4 x 50
SY0282	$8 \times 2^{1/4}$	4 x 56

	Imperial Dia x L (")	Metric Dia x L (mm)
SY0058	$8 \times 2^{1/2}$	4 x 63
SY0079	8 x 3	4 x 75
SY0063	10 x 2	5 x 50
SY0064	10 x 2 <sup>1</sup> / <sub>2</sub>	5 x 64
SY0027	10 x 3	5 x 75
SY0201	10 x 4	5 x 100
SY0570	-	18 x 5.5
SY0571	-	4 x 20
SY0576	-	4 x 40
SY0577	-	4 x 50
SY0578	-	4 x 70
SY0579	-	5 x 90
SY0875	-	3.5 x 35
SY0876	-	6 x 33.5
SY0934	-	4.7 x 18.7
SY0980	-	4 x 70
SY0981	-	4 x 80
SY0982	-	4 x 90
SY0983	-	4.5 x 50
SY0984	-	5 x 30
SY0985	-	5 x 35








	Imperial Dia x L (")	Metric Dia x L (mm)
SY0082	6 x <sup>5</sup> /8	3.5 x 16
SY0206	8 x 1 <sup>1</sup> /4	4 x 30

	Imperial Dia x L (")	Metric Dia x L (mm)
SY0032	6 x <sup>5</sup> /8	3.5 x 16
SY0292	8 x <sup>1</sup> /2	4 x 12
SY0085	8 x <sup>3</sup> /4	4 x 20

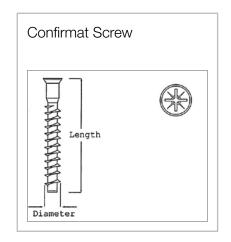
	Imperial	Metric
	Dia x L (")	Dia x L (mm)
SY0216	$6 \times \frac{1}{2}$	3.5 x 12
SY0285	6 x <sup>5</sup> /8	3.5 x 15
SY0272	6 x <sup>3</sup> / <sub>4</sub>	3.5 x 20
SY0858	8 x <sup>1</sup> / <sub>2</sub>	4 x 12
SY0460	8 x <sup>5</sup> /8	4 x 15

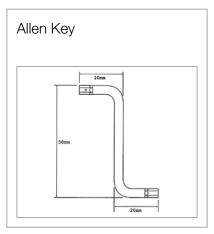
# Zinc Plated Flange Head Screws - Self Tappers

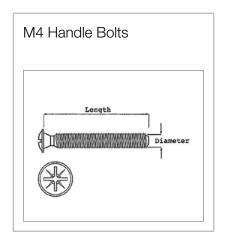


Metric L (mm) Thread Box qty **SY0119** 27 M4 10,000 **SY0120** 16 M4 2,500

• Steel







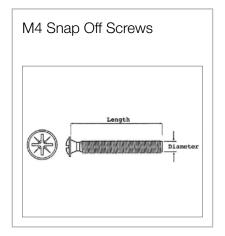
Metric Dia x L (mm) Colour SY0022 6.3 x 50 Zinc • Pozi Head SY0022HEX 6.3 x 50 Zinc **SY0022HEXBLK** 6.3 x 50 Black SY0567 7 x 50 7 x 54 Zinc SY0568 Zinc SY0569 7 x 50 Black SY0596 7 x 70 Zinc SY0597  $7 \times 70$ Black

• Hex Head

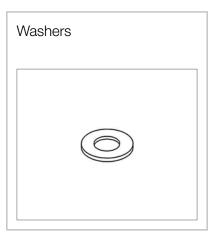
SY0172 L Shaped Allen Key 4
SY0908 S Shaped Allen Key 4

Metric Thread L (mm) SY0091 12 M4 SY0178 18 M4 SY0065 20 22 M4 SY0066 M4 SY0316 24 M4 SY0408 26 M4 SY0067 25 M4 28 30 SY0068 M4 SY0069 M4 SY0070 16 M4 SY0071 35 M4 SY0072 M4

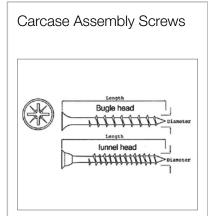
## Screws



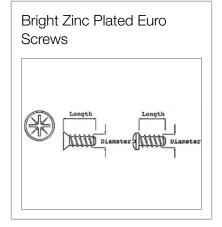
Metric L (mm) Thread **\$Y0096** 45 M4



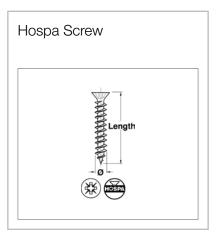
Metric od x id (mm) Material SY0030 20 x 8 Steel SY0358 18 x 6 Steel SY0932 20 x 6 Steel SY0870 24 x 9 Steel SY10096 12 x 7 Steel SY10098 Steel 16 x 8



• Black Hardened Finish



Metric Dia x L (mm) Head SY0168 6.3 x 11 Counter Sunk SY0194 6.3 x 13 Counter Sunk SY0197 6.2 x 10.5 With Collar SY0607 6.3 x 16.2 Pozi SY0771 6.3 x 13 Pozi



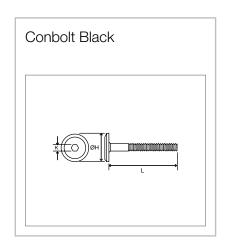
Metric
Dia x L (mm) **SY0028** 3.5 x 15

• Zinc



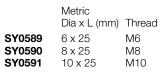
Metric
Dia x L (mm) Head **\$Y0055** 4 x 30 Flange

• Zinc



	Metric Dia x L (mm)	Thread	Description
SY0559	6 x 35	M6	Black
SY0561	6 x 40	M6	Black
SY0562	6 x 50	M6	Black
SY0563	6 x 53	M6	Black
SY0173	4 x 35	M6	Black
SY0297	8 x 30	M8	Black
SY0298HEX	6 x 35	M6	Square







**SY0083** M6 Thread x 8 x 9 • 12 x 4 flat • Zinc



• Galvanised Round Wire Nails

## Wall Hanging Brackets

#### Wall Hanging Bracket



#### SY0151WH Universal Bracket

- Code RAL 9010
- Box Quantity 200

#### Wall Hanging Bracket



#### SY0144WH

- 3 Hole
- Universal
- RAL 9010
- Box Quantity 200

## Concealed Wall Hanging Bracket



#### SY0704

- Zinc
- Universal
- Box Quantity 100

#### SY0434 Trasher Cap

• Box Quantity 1,000

#### Wall Hanging Bracket



#### SY0145

- LH Mechanism
- Box Quantity 200

#### Wall Hanging Bracket



#### SY0146

- RH Mechanism
- Box Quantity 200

#### Wal Bracket Cover



#### SY0147

- For SY0145
- Nickel
- LH Mechanism
- Box Quantity 200

#### SY0148

- For SY0146
- Nickel
- RH Mechanism
- Box Quantity 200

## Carcase Legs, Feet and Supports



**SY0401** 40mm round, 150mm high **SY0401A** 40mm round, 200mm high



**SY0810** 40mm square, 150mm high **SY0811** 40mm square, 200mm high

## Carcase Legs, Feet and Supports

Heavy Duty Cabinet Foot



Stainless Steel
Dia50mm x H100mm
SY10038 Cabinet Foot with Fixing Plate
90x90mm

• Heavy Duty

150mm & 100mm Screw Fix Leg Set



**SY0152** 150mm Screw Fix Leg Set **SY0152A** 100mm Screw Fix Leg Set

- Box Quantity 50 sets
- Contains 4 x legs, 4 x screw on blocks,
  2 x 10mm plinth clips

Foot Leveller

Black/Zinc SY0869 M8 x 26mm

#### Adjustable Feet



**Grey/Zinc SY0918** M8 x 25 x 25mm RAL7024

#### Adjustable Feet



**Grey/Zinc SY0920** M8 x 25 x 38mm RAL7024



D60mm x W60mm x H20mm **SY10089** Toughened Furniture Foot 90x90mm

Screw Fix



Black SY9867 Base Foot SY9868 Base Cover

Sold separately



SY0160 Twin Wheel Castor 50mm

- With Fixing Plate 40x40mm
- Non Brake
- 40kg Weight Load



SY0915 Twin Wheel Castor 50mm

- M8 Thread
- Non Brake
- 30kg Weight Load

#### SY0867A Full Height Castor 50mm

- M8 Thread
- Non Brake
- 45kg Weight Load


If you cannot find what you are looking for please contact our experienced sales team on 0113 271 3200 who can source your requirements.

## Glossary of icons for Lighting

( (	Indicates the compliance with the low voltage and electromagnetic compatibly
	Class I lighting: includes earth protection as a complementary security measure against electrical shocks
	Class II lighting: includes a reinforced or double insulation as a protection against electrical shocks
	Class III lighting: the protection against electrical shocks comes from the supply of very low voltage tension
F	Suitable for installation on normally combustible surfaces
M	Suitable for use in furniture
	For indoor use only
	WEEE Compliant
ROHS	ROHS compliant
SELV	Product certified through the respective certifying body
EMC	Product certified through the respective certifying body
TUV	Product certified through the respective certifying body
ITS	Product certified through the respective certifying body

#### **ERP Directive**

From the 1st February 2013, minimum energy efficiency requirements for directional lamps and LED lamps came into effect (EG 1194/2012). Furthermore the energy labelling for lamps will be newly regulated and broadened in scope and will be introduced for luminaires from the 1st March 2014 (EG 874/2012). A typical ERP label is shown.



#### **Number of hours**

All our figures are based on the product emitting 70% of its initial lumen output (ie when new) after the stated hourly rated lamp life.

Colour appearance & colour temperature
The most common terminology is to classify colour
temperature as one of three options. These being warm white
(approx 3000k), natural white (approx 4000k) and cool white
(approx 5500k). See page 4 for more information.

#### Colour Rendering Index (CRI)

This is a figure that indicates the accuracy of the reflective surface colour of an object when subjected to artificial light. For example an object in daylight on a reasonably sunny day will be subject to a CRI of 100 from the light source, which in this case would be daylight, the sun. Theoretically the colour of an object will be 100% true.

Once the same object is placed into a dark room and a light fitting with a CRI of 85 is illuminating it, then the colour of that object will be 85% of its true colour. Therefore the higher the CRI, the more accurate the colour.

Colour temperature has a bearing on this as a white object would appear "yellow" if illuminated by a warm white light source. Careful consideration has to be taken to ensure that the correct type of light with the correct CRI & colour temperature is selected for any given installation.

CRI of 80 is the minimum standard.

#### **Luminous Efficacy**

This relates to the amount of light (lumens) emitted from a light fitting in relation to the amount of power it uses to create this output. There are now regulations in place that state minimum lumens per watt criteria and any lights that do not conform aren't able to be used in certain applications. Advice should always be taken to ensure that the correct lighting is used on any installation.

## **Terms and Conditions**

- DEFINITIONS: a) The "seller" means SPL Components Ltd. b)
   The "buyer" means the person who buys or agrees to buy the goods from the seller. c) The "goods" means all items which the buyer agrees to buy from the seller.means all items which the buyer agrees to buy from the seller.
- GENERAL: Orders are only accepted subject to the Conditions
  of Sale set out below and the seller shall not be bound by any
  other terms, written, verbal or implied, or which are conditions
  customary in the trade and whether contained in customer's
  order or not. These conditions shall apply unless expressly varied
  by the seller in writing.
- 3. TERMS: Credit accounts are nett strictly within 30 days. Interest at a rate of 3% per annum above National Westminster Bank plc base rate, together with any expenses incurred in collecting payments, will be added to the agreed price in respect of any part thereof not paid, on or before the due date. Where a new account is to be opened two trade references are required. The seller has the right to discontinue delivery without notice if the buyer defaults in payment, or if circumstances warrant such discontinuance. The seller also has the right to refuse credit terms to a buyer for any reason. Pro-forma orders will only be delivered when the seller has received payment in full, including confirmed clearance of any cheque.
- 4. PRICES: Whilst every endeavour will be made to deliver at the prices quoted, the seller reserves the right to invoice at the price ruling at the date of delivery. All prices are subject to VAT at the rate prevailing at the date of invoice.
- 5. RISK AND DELIVERY: a) Goods are delivered to the buyer when the seller makes them available to the buyer (or any agent of the buyer) at the sellers premises or other delivery point agreed by the seller and risk in the goods passes when they are delivered to the buyer. B) The seller shall not be liable for any penalty, loss, injury, damage or failure in delivery from any cause at all nor shall any such delay or failure entitle for any buyer to refuse to accept any delivery or to repudiate the contract. C) Any dates quoted by the seller for delivery of the goods are approximate only and shall not form part of the contract and the buyer acknowledges that in the performance expected of the seller no regard has been paid to any quoted delivery dates.
- 6. CARRIAGE AND ADMINISTRATION CHARGES: A small order management charge of £10 will be applicable on all orders under £100. Carriage charges will be subject to size/weight of the consignment. All offshore islands and EC countries will incur a separate delivery charge, based on the weight of the total order. Please note that administration and delivery charges are subject to change without prior notice.
- 7. CLAIMS: Claims must be notified in writing within seven days of receipt, otherwise responsibility cannot be accepted. The seller's liability shall be limited to, at the seller's option, replacing the goods or refunding the price of the goods. Under no circumstances shall the liability of the seller exceed the price of the goods. Replacements for damaged goods will be charged and credit issued on the return of the damaged goods to the seller in the original packaging.
- 8. **RETENTION OF TITLE:** a) In spite of delivery having been made, property in the goods shall not pass from the seller until payment in full of the price by the buyer. B) Not withstanding

- delivery, property in the goods shall not pass from the seller until all other sums owed by the buyer to the seller have been paid in full. C) Until payment in full for the goods, the buyer shall hold the goods on a fiduciary basis as a bailee for the seller. D) Whilst the buyer has the right to dispose of the goods in the ordinary course of business on a bona fide sale without notice to the customer of the seller's rights hereunder, the entire proceeds of sale or otherwise of the goods shall be held in trust for the seller until payment in full for the goods. E) Until payment in full for the goods the buyer hereby grants the seller the right to enter any premises where the goods are stored in order to re-possess or inspect them.
- 9. BREACH AND INSOLVENCY: If the buyer breaches any condition of this contract or becomes subject to an Administration Order or becomes bankrupt or has a receiver appointed for or distress is levied on any part of its assets or business or goes into liquidation or makes any composition with its creditors, the seller shall be entitled (whether in respect of this contract or any other) to: a) Withhold any further deliveries to the buyer and/or cancel the contract without liability; b) Appropriate any payment made by the buyer to such of the goods (whether supplied under this contract or any other) as the seller shall think fit; c) Immediate payment of all sums whatever, owing by the buyer to the seller notwithstanding any previous agreement to the contrary; d) Exercise any of its right pursuant to clause 8 above.
- 10. **PRODUCT INFORMATION:** Although the seller shall use its best endeavours to ensure that the information contained in the seller's catalogue is correct at the time of going to press, the seller shall not be under any liability for any damage, loss or expense resulting from any error or omission contained in the seller's catalogue. Goods supplied may vary in detail from the illustrations, drawings and descriptions (which are approximate and for guidance only) in the seller's catalogue as a result of improvements or modifications. Colour finishes will be maintained as accurately as possible, but matching cannot be guaranteed.
- 11. FORCE MAJEURE: The seller shall not be liable for any default due to any act of God, war, strikes, lock-outs or other industrial action, difficulties in obtaining labour or parts, government or other restrictions or regulations or other event beyond the reasonable control of the seller.
- LAW AND JURISDICTION: All disputes arising out of or in connection with the contract shall be governed by English law and the buyer accepts the jurisdiction of the Courts Of England.
- 13. RETURN AND RESTOCKING: When goods are agreed for a return or cancellation the buyer shall pay a handling or restocking charge to cover administration and inspection charges involved in reprocessing products back into stock. The charge will be subject to change without prior notice but is currently 25% of the invoiced value of the goods. Non standard and special items ordered by the buyer cannot be accepted for return.
- LIGHTING GUARANTEES: Terms and conditions apply to the guarantees, and lamp life of our products. Please refer to our website for further details.
- LIGHTING CUT OUT SIZES AND DIMENSIONS: These are correct at time of printing. We do not recommend any holes are cut until goods are received and checked.



SPL Components Limited, Unit 5-6 Lockwood Park Industrial Estate, Leeds, West Yorkshire, LS11 5UX

Tel: +44 (0) 113 271 3200 Fax: +44 (0) 0113 276 1195 sales@splcomponentsltd.co.uk

www.splcomponentsltd.co.uk

